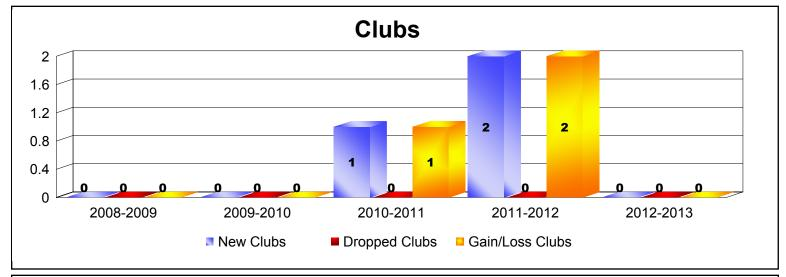
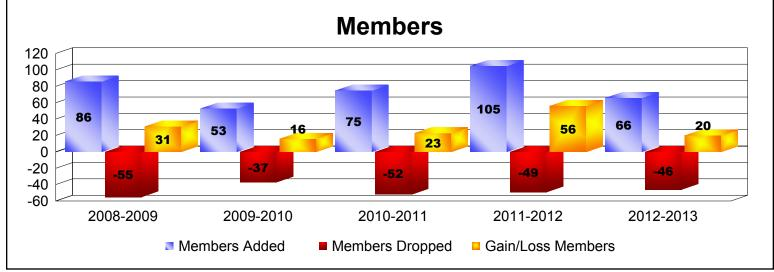
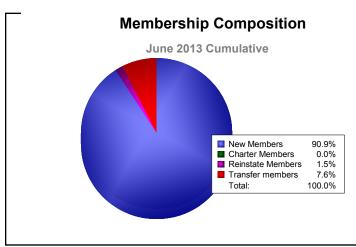
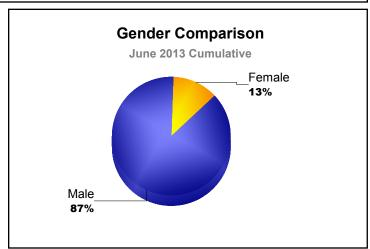
District 111BO As of June 2013 Cumulative

Year	New Clubs	Dropped Clubs	Gain/ Loss Clubs	New Members	Charter Members	Reinstate Members	Transfer Members	Total Member Added	Total Members Dropped	Gain/ Loss Members
2008-2009	0	0	0	80	0	0	6	86	-55	31
2009-2010	0	0	0	53	0	0	0	53	-37	16
2010-2011	1	0	1	50	22	0	3	75	-52	23
2011-2012	2	0	2	60	44	0	1	105	-49	56
2012-2013	0	0	0	60	0	1	5	66	-46	20
Average	1	0	1	61	13	0	3	77	-48	29









MBR0065 Page 1 of 1 9/12/2013 11:17:19AM